

UTILICO EMERGING MARKETS LIMITED

May 2013

ABOUT US: UEM is a Bermuda registered closed end investment company, listed on the London Stock Exchange. Registration N° 36941

OBJECTIVE: To provide longterm total return by investing predominantly in infrastructure, utility and related sectors mainly in emerging markets.

INVESTMENT APPROACH: To seek to minimise risk by investing mainly in companies and sectors displaying the characteristics of essential services or monopolies such as utilities, transportation infrastructure, communications or companies with a unique product or market position.

Manager & Secretary: ICM Limited Registered Office: Trinity Hall, 43 Cedar Avenue, Hamilton HM 12, Bermuda UK Contact: Telephone: 01372 271 486 Fax: 01372 271 495

ORDINARY SHARES	
NAV at launch	98.37p
NAV (cum income)	206.05p
Share Price	191.50p
(Discount) / Premium to diluted NAV	(7.1%)
NAV Total Return since launch*	156.8%
Annual average compound return*	14.1%
Historic Dividend Yield	3.9%
Shares in issue	215,528,793
Ticker	UEM.L

^{*} Including dividends and return on warrants converted in August 2010

CAPITAL STRUCTURE	
Gross Assets less Current Liabilities	£463.4m
Bank Debt	£(19.3)m
Shareholders' Funds	£444.1m
Gearing* (based on AIC definition)	4.2%

 $^{^{\}star}$ GEARING AIC – standardised gearing calculation as recommended by the AIC is now based on net assets

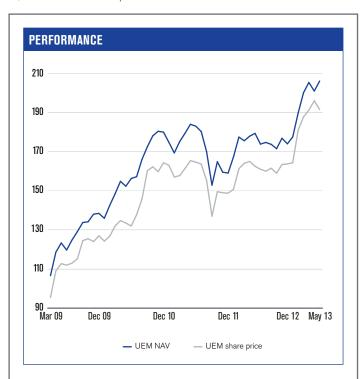
BOARD	
Alexander Zagoreos	Garry Madeiros
Kevin O'Connor	Anthony Muh

INVESTMENT MANAGER

Utilico Emerging Markets Limited is managed by ICM Limited. ICM is a Bermuda company and has assets under management of over £1.5bn. www.icm.bm

TEAM	
Duncan Saville	Jonathan Groocock
Charles Jillings	Mark Lebbell
Jacqueline Broers	

MANAGEMENT & ADMINISTRATIVE FEES			
Investment Adviser Fee	0.5%		
Administration Fee	£210k		
Performance Fee	15% of the outperformance over benchmark subject to "high water" mark		



PERFORMANCE (total return including dividends)					
	1 month	3 months	1 year	3 years	Inception
Share Price	(1.5%)	2.8%	22.5%	64.0%	126.6%
Net Asset Value	3.3%	3.8%	19.1%	53.3%	145.1%

ROLLING 12 MONTH PERFORMANCE (total return including dividends)					
12 months to	May 13	May 12	May 11	May 10	May 09
Share Price	22.5%	1.4%	27.5%	22.4%	(28.8%)
Net Asset Value	19.1%	0.3%	23.9%	27.2%	(23.3%)

KEY DATES	
Launch Date	20 July 2005
Year End	31 March
AGM	September
Ex-Dividend Dates	Aug, Nov, Feb & May
Dividend Paid Dates	Sep, Dec, Mar & Jun
Winding up provision	To be proposed at the AGM in 2016





UTILICO EMERGING MARKETS LIMITED



PERFORMANCE

UEM's cum income NAV was up during May, ending the month at 206.05p, up from 200.95p at the end of April. Including the 1.525p dividend, which went xd during the month, the total return was 3.3%. This performance was in contrast to the MSCI Emerging Markets Total Return Index, which declined by 0.2% in Sterling terms in May.

World equity markets were volatile during the month. After an initial strong rally in the developed markets, there was a sell off towards the end of the month, following comments made by Ben Bernanke to the US Congress and the release of Federal Open Market Committee (FOMC) minutes on 22 May. These were interpreted by some as a hint that the Federal Reserve's Quantitative Easing programme might be tapered in the coming months, if US economic data continues to be positive.

Commodity prices generally weakened. Gold fell 5.2% in USD terms and Brent Crude Oil fell 1.6%.

As in April, this had a negative impact on the stock markets and currencies of commodity producing nations. Brazil's Bovespa index fell 4.3%, and the currency was down 6.4% against the US Dollar. The South African Rand devalued 10.8% and the Australian Dollar fell 6.5% against the US Dollar in May.

In contrast, there was a 3.0% gain in the Malaysian KLCI index following the elections earlier in the month which returned the incumbent BN coalition to government.

PORTFOLIO

There was one change to the constituents of the top ten, with MyEG Services replacing Santos Brasil, after the shares of MyEG appreciated 61.7% in May.

MyEG is a Malaysian IT services company, principally engaged in offering government services electronically. Key services include online payment of road tax and traffic fines, issuance and renewal of driving licences and administering driving theory testing on behalf of the Malaysian government. UEM has had a holding in MyEG for many years. The election result appears to have been a positive catalyst for the share price.

Gasco was another strong performer, with its shares up 19.3% during the month. Malaysia Airports, China Gas and AsiaSat also gained in value in Sterling terms. The five other stocks in the top ten weakened, with COPASA down 11.6%, the poorest performer by far.

Purchases during the month amounted to £4.3m and realisations totalled £5.1m

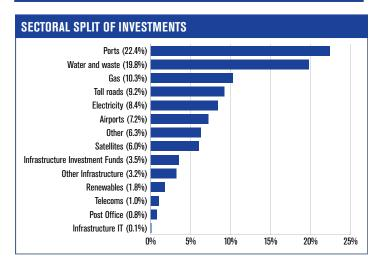
DEBT & CASH

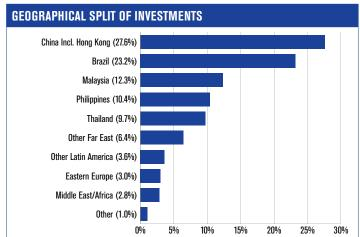
Bank debt was increased by £5m on last month to £19.2m and was drawn as £15.0m and €5.0m.

OTHER

The quarterly dividend of 1.525p was paid on 5 June 2013. UEM's ordinary share price fell 1.5% during May, when adjusted for the 1.525p dividend distribution, to 191.50p. The discount widened to 7.6%.

TOI	P TEN HOLDINGS	
	% of gro	ss assets
1	Eastern Water Resources Development and Management PCL	9.6%
2	International Container Terminal Services Inc.	9.4%
3	Malaysia Airport Holdings Berhad	7.1%
4	Ocean Wilsons Holdings Limited	5.4%
5	China Gas Holdings Ltd	4.3%
6	Companhia de Saneamento de Minas Gerais (COPASA)	4.2%
7	Asia Satellite Telecommunications Holdings Limited	4.1%
8	MyEG Services Berhad	3.1%
9	Companhia de Concessoes Rodoviarias S.A.(CCR)	2.9%
10	Gasco SA	2.9%
	Total Top 10	53.0%





This document is only directed at persons in the United Kingdom who are investment professionals as defined in Article 19 of the Financial Services and Markets Act 2000 (Financial Promotion) Order 2005, high net worth companies, unincorporated associations and other persons as defined in Article 49 of that Order or others to whom this document can lawfully be distributed or given, inside the United Kingdom, without approval of an authorised person. Any other person should not rely on it or act on it and any investment or investment activity to which it relates will not be engaged in with them

The information presented on this factsheet is solely for information purposes and is not intended to be, and should not be construed as, an offer or recommendation to buy and sell investments. If you are in any doubt as to the appropriate course of action, we would recommend that you consult your own independent financial adviser, stockbroker, solicitor, accountant or other professional adviser.

Past performance is no guide to the future. The value of investments and the income from them may go down as well as up and investors may not get back the full amount they originally invested. The information presented has been obtained from sources believed to be reliable but no representation or warranty is given or may be implied that they are accurate or complete.